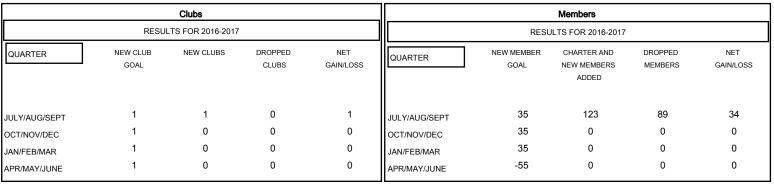


## MONTHLY MEMBERSHIP PROGRESS REPORT

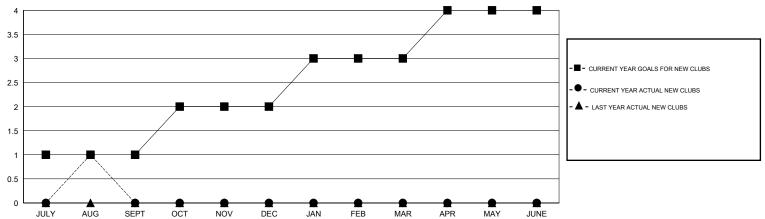
District 320 B

Results as of: 8/31/2016

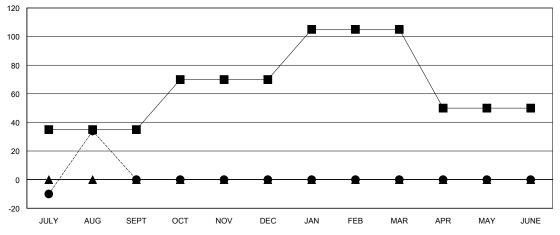




## GOALS AND ACTUAL NEW CLUBS CUMULATIVE







-■-	CURRENT YEAR GOALS FOR NEW
MEMA	EDG

- CURRENT YEAR ACTUAL MEMBERS

- ▲ - LAST YEAR ACTUAL MEMBERS

DROPPED CLUBS: 0		
DROPPED MEMBERS		
DECEASED	0	
CLUB CANCELLED	0	
OTHER	89	
TOTAL	89	L

20 CLUBS OF 41 ADDED 1 OR MORE NEW MEMBERS	GENDER DISTRIBU MALE FEMALE	TION 946 (63.19%) 551 (36.81%)	
CLICK HERE FOR HEALTH ASSESSMENT DATA	FAMILY UNIT MEMBERS HEAD OF HOUSEHOLD		994 488

NON-HEAD OF HOUSEHOLD

506